





NEW INFORMATION (AS OF MAY 5th 9AM)

- OpenBudget Web App updated to include FY 2024 Proposed Budget
- At-Places Memorandum
 - Issued May 4th to provide general information (i.e. vacancies, reappropriations, and contracts)
- Staff Presentations for today (May 5th) linked to agendas (<u>www.cityofpaloalto.org/budget</u>)
 - May 9th presentations will be posted prior to 9AM Tuesday



BUDGET HEARING GUIDELINES

- Meeting proceedings organized by agenda item:
 - Combined presentation from departments by service area
 - Highlight budgetary information and areas of focus
 - Finance Committee discussion with a 5-minute timer for Councilmember comments and questions
- Recommended Motions:
 - "Tentative Approval of [insert item]": majority vote
 - Recommend to be placed in the "parking lot": majority vote
 - Request additional information/staff follow up: majority vote

Budget Hearings



Council Update



Budget Wrap



Council Adoption



"PARKING LOT"

- Used as a running list of items Committee will consider adjusting, using funds available.
- Status reviewed at the end of each day
- Will inform the basis of the discussions with Finance Committee at budget wrap

Date	Finance Committee Adjustments to Budget*	(cos	/ 2024 GF st)/savings or rev	Dept	Date	Parking Lot Issues	Amount (cost)/savings or rev	Dept
5-May	Beginning Balance - Council Priorities Reserve	\$	2,250,000		5-May			
5-May								
		†		:				
		ļ						<u> </u>
	Remaining:	\$	-			Total:	\$ -	

Date	Date FY 2024 Council Contingency					
5-May	Beginning Balance	\$	125,000			
	Remaining:	\$	125,000			



JOIN THE BUDGET CONVERSATION

Save the date on the following ways for the community to join the budget conversations:

Finance Committee Budget Hearings:

May 5 at 9:00 A.M.

May 9 at 9:00 A.M.

May 30 at 5:00 P.M. – Wrap-up

Community Informational Session:

Learn about the City's proposed budget May 16 at 6:00 P.M.

City Council Budget Adoption:

June 19 at 5:00 P.M.

FISCAL YEAR 2024





JOIN THE BUDGET CONVERSATION

Climate Change and the Natural Environment: Protection and Adaptation | Community Health & Safety | Housing for Social & Economic Balance | Economic Recovery

Find all meetings planned at www.CityofPaloAlto.org/Budget



OVERVIEW

COUNCIL POLICY PARAMETER ASSUMPTIONS

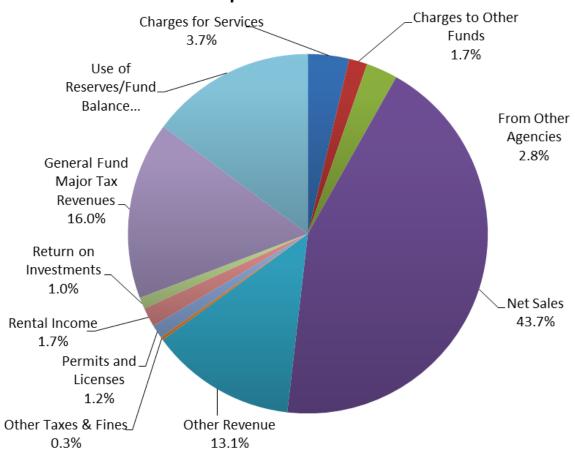
- FY 2024 recognizes a pivot point and cautious optimism by proposing significant reinvestments in services
 - Operating budget totals \$975.3 million (\$274.9 million in General Fund)
 - Capital budget totals \$324.0 million in FY 2024, \$1.2 billion over the five-year CIP
- Use of one-time funding for priority services and City Council initiatives Projected deficit of \$6.2 million in FY 2026.
 - Uncertainty Reserve (\$14 million) & Budget Stabilization Reserve at 20%
- Long Range Financial Forecast outlines need for fiscal sustainability solutions
 - Measure K and L solidify funding for critical services
 - Continue proactive funding of long-term obligations

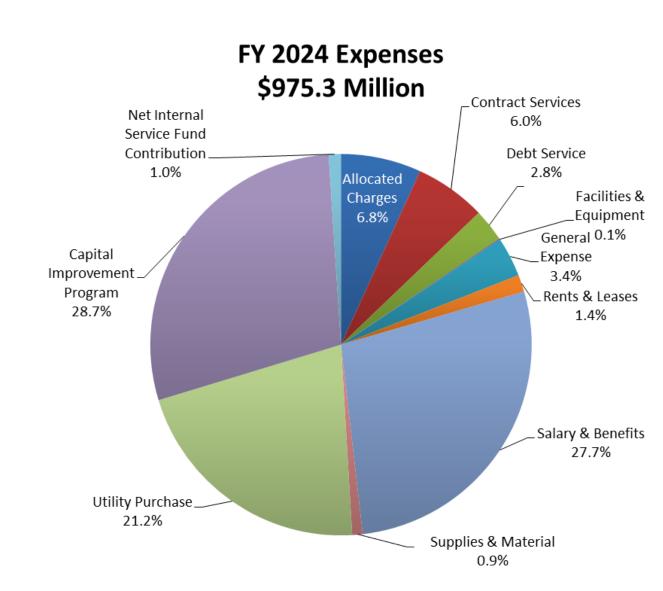


ALL FUNDS SOURCES & EXPENSES



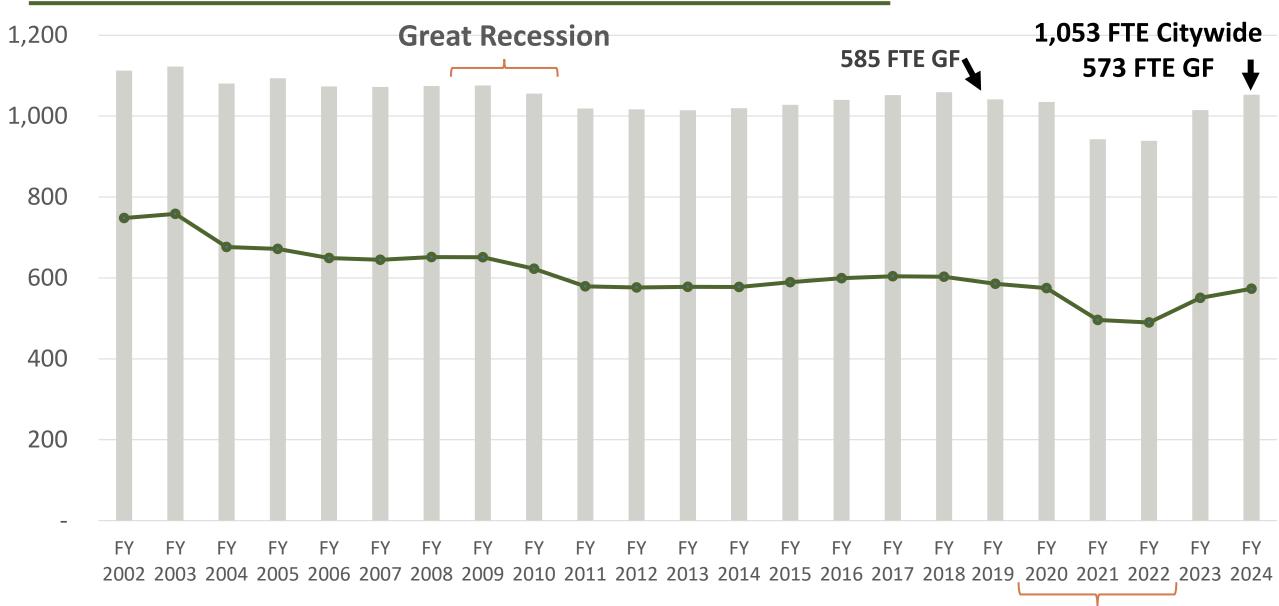






HISTORICAL FULL-TIME STAFFING COMPARISON





FULL-TIME STAFFING AND VACANCIES



Full-Time Position Changes	General Fund	Enterprise Funds	Other Funds	Total
FY 2023 Adopted Budget	552.81	371.58	93.46	1,017.85
FY 2023 Approved Adjustments	4.75	-	1.00	5.75
FY 2023 Modified Budget	557.56	371.58	94.46	1,023.60
FY 2024 Increase	16.60	8.00	4.40	29.00
FY 2024 Reallocation	(1.00)	1.00	-	-
FY 2024 Proposed Budget	573.16	380.58	98.86	1,052.60
Net Difference: FY 23 Adopted to FY 24 Proposed	20.35	9.00	5.40	34.75

14% vacancy rate all funds, 11.6% in the General Fund

Turnover has decreased significantly – to date 18 separations in FY 23 vs. 58 in FY 22.

RETIREE BENEFIT FUNDING POLICY







Pension Trust



- FY 2024: \$13.1 million (\$7.7 million General Fund)
- Through FY 2023 \$54.4 million contributed
- July 2021 funded status: 73.3%

Other Post-Employment Benefit (OPEB) Trust

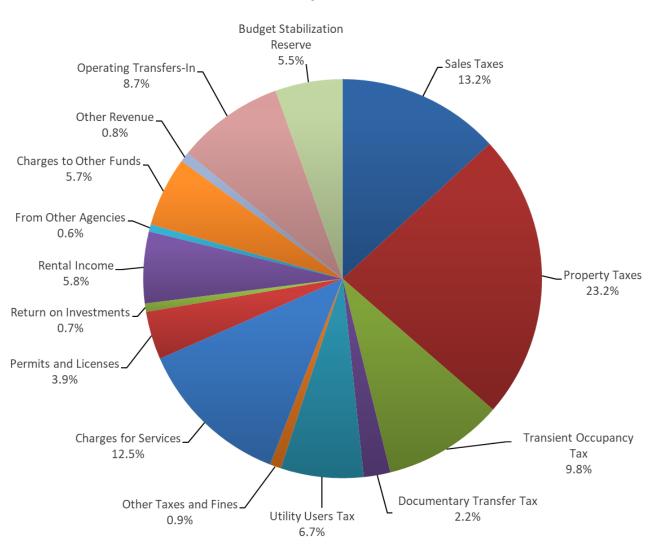
- FY 2024: \$1.5 million (\$0.9 million General Fund)
- Through FY 2023 \$8.0 million contributed
- July 2021 funded status: 67%

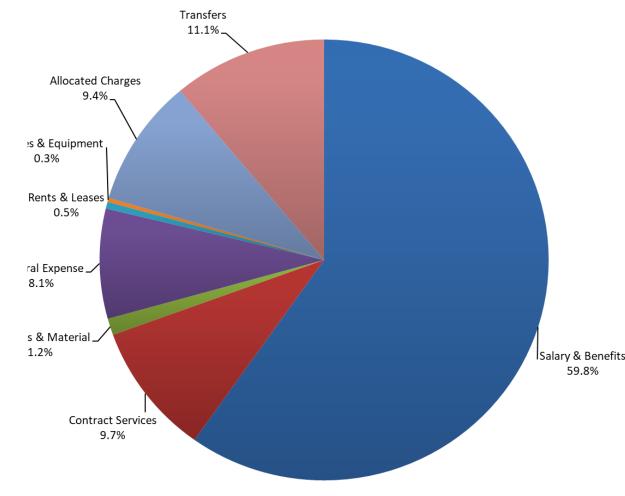
GENERAL FUND SOURCES & EXPENSESE



SOURCES / \$274.9 Million

EXPENSES / \$274.9 Million





FY 2024 GENERAL FUND BALANCING



	(\$ in millions)	FY 2024	FY 2025	FY 2026
Spanding	FY 2024 Budget (Deficit) / Surplus	(\$2.6)	(\$5.0)	(\$3.9)
Spending	Council Priorities Reserve/Tier 2	(\$2.3)	(\$2.3)	(\$2.3)
(use of \$) /	BSR at 20%	\$0	(\$2.8)	
source of \$	Forecasted (Deficit)/Surplus	(\$4.9)	(10.1)	(\$6.1)
Use of	Use of Uncertainty Reserve	\$3.9	\$10.1	-
Reserves	Use of DSD Reserve	\$1	-	-
	Proposed (Deficit/Surplus)	\$0	\$0	(\$6.1)

Ending	Uncertainty Reserve	\$10.1	-	-
Reserve	DSD Reserve	\$2.1	\$2.1	\$2.1
Balances	BUDGET STABILIZATION RESERVE	\$52.9	\$55.7	\$55.7

FY 2023 GENERAL FUND PROJECTED REV & EXP



	2020	2021	2022	2023	2023		
Revenue & Other Sources	Actuals	Actuals	Actuals	Adopted	Midyear	2023 Est.	Change
Sales Taxes	30,563	29,127	32,705	32,580	34,080	36,148	2,068
Property Taxes	51,089	56,572	59,353	59,770	60,270	61,418	1,148
Transient Occupancy Tax	18,553	5,179	16,946	18,199	22,199	27,274	5,075
General Purpose	11,568	2,796	8,828	8,472	12,472	14,652	2,180
Infrastructure	6,985	2,383	8,118	9,727	9,727	12,622	2,895
Documentary Transfer Tax	6,903	10,627	11,990	7,217	7,217	4,915	(2,302)
Utility Users Tax	16,140	14,642	15,599	15,579	15,579	18,537	2,958
Other Taxes and Fines	1,172	683	893	1,784	1,784	1,784	_
Subtotal: Taxes	\$124,420	\$116,830	\$137,486	\$135,129	\$141,129	\$150,076	\$8,947

Almost 75% of the estimated FY 2023 surplus revenues of \$9M are included in assumptions for the FY 2024 Proposed Budget balancing strategy (~\$6.5M)

MEASURE K AND MEASURE L

















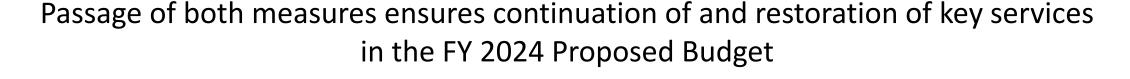












Business Tax (Measure K) FY 2024 \$1.6M

- Council adopted advisory guidelines:
 - Public safety
 - Affordable housing and homeless services
 - Transportation safety improvements and grade separations
- Phase-in of tax and rate begins Jan 2024 \$750,000 remains to be allocated for affordable housing and homeless services

Natural Gas Transfer (Measure L) FY 2024 \$7.7M

- Measure affirms transfer up to 18% of annual gross gas retail revenue
- FY 2024 recommend rate of 15.5%
- An 18% transfer is approximately \$1M in additional funds.

FY 2024 Proposed Investments



- Continued reopening of library branches
- Resources for animal services, theatre, Art Center, special events, and grants
- Fire and life safety inspection
- PERT clinicians and traffic enforcement
- Historic resources, code enforcement, and Building and Fire prevention plan review
- Represented custodial services,
- Urban Forest tree trimming services, parklet program,
- Water quality control plant to support capital investments through engineering staffing.
- Supporting staffing for Dark Fiber expansion and Fiber to the Premises.

























CITY COUNCIL PRIORITIES RESERVE (\$2.25M)





Economic Recovery and Transition

- Resources for a comprehensive economic development strategy
- Study for car-free streets ordinance

Climate Change – Protection and Adaption

- S/CAP resources to commission studies and improve road safety
- Sea level rise adaption, natural habitat protection

Housing for Social and Economic Balance

- Downtown housing plan and various coordinated area plan(s)
- Explore opportunities for affordable housing, unhoused srvcs, & short term rental; capital funding needs for the Homekey project

Community Health and Safety

- Dispatch staffing, eucalyptus tree removal, and airplane noise
- Additional funding for HSRAP and youth mental health
- Establish a therapeutics program, fully restore library hours

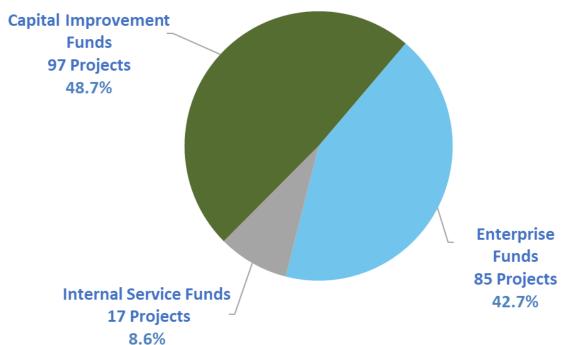
Other Service Enhancements

 Various proposals to enhance productivity and efficiency, customer service, and service levels, or advance initiatives not in the City Council workplan

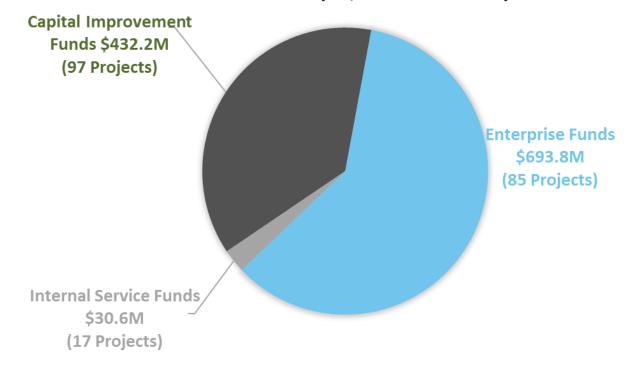
CAPITAL IMPROVEMENT PROGRAM (CIP) – OVERVIEW 5-YR PLAN



2024-2028 CIP PLANNED PROJECTS BY FUND TYPE (199 PROJECTS)



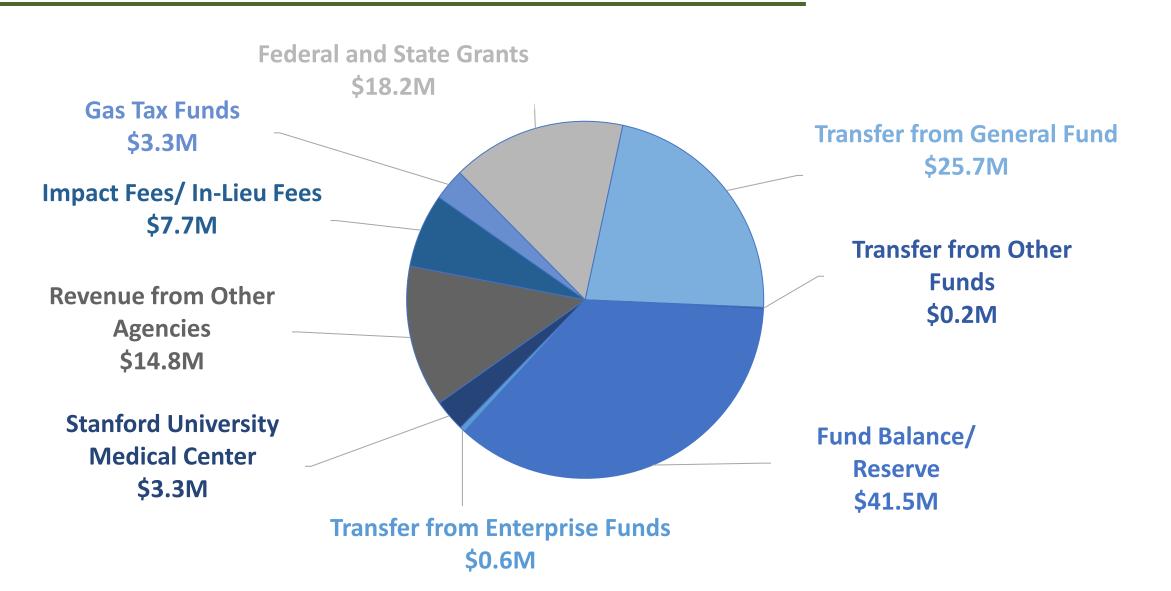
2024-2028 CIP PLANNED FUNDING BY FUND TYPE (\$1,156.6 MILLION)



- \$822M CIP plan in FY 2023-2027 increased to \$1,157M in CIP plan FY 2024-2027
- FY 2023 Capital Budget of \$380M decreased to \$324M in FY 2024, primarily due to completion of key phases of Regional Water Quality Control Plant long range facility plan.

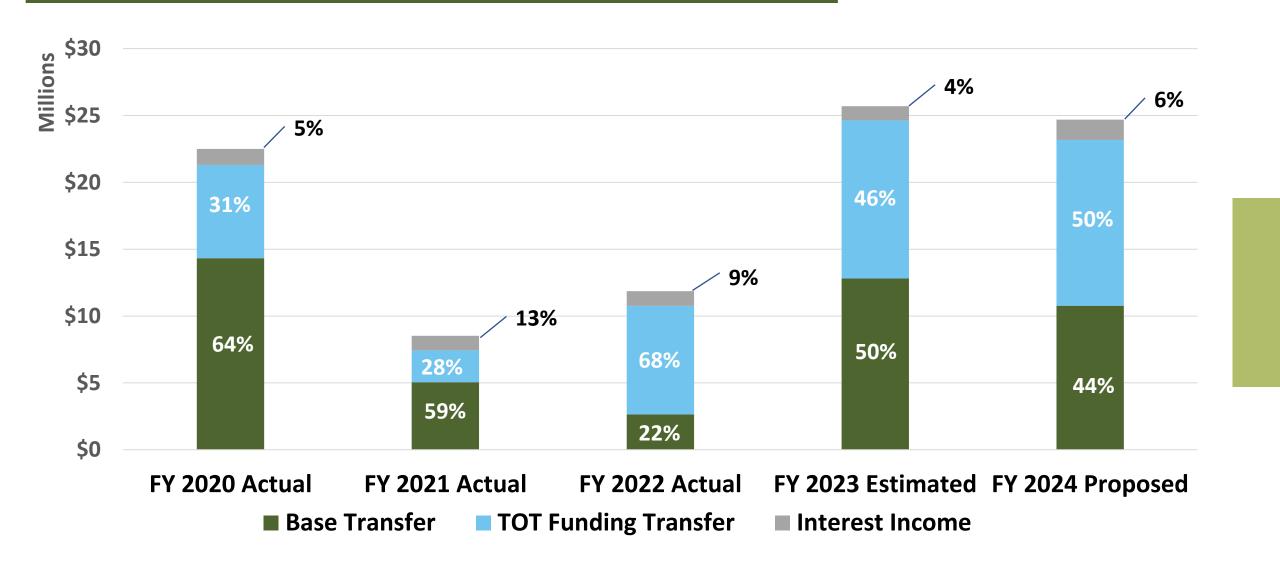
2024 CAPITAL IMPRVT FUND REVENUES BY SOURCE: \$115.2 MILLION





CIP – GENERAL FUND INVESTMENT IN CAPITAL IMPROVEMENT FUND





Note: FY 2023 Base Transfer includes contribution in alignment with Council policy of FY 2022 General Fund surplus BSR (\$4M)



Non-Departmental

OPERATING PG. **473-478**

Non-Departmental









Contingent Accounts, Reserves & Transfers	FY 2024 Proposed Budget
Contingent Accounts: - City Council - HSRAP - City Manager, HR, and Innovations & Special Events	\$125 K \$50 K \$300 K
Project Homekey Reserve (yr 2 of 7 for operations)	\$1.0 M
Budget Uncertainty Reserve reappropriation from FY23 (FY 25 deficit, yr 2 Council Priorities, 20% BSR)	\$10.1 M
Council Priorities Reserve (to be allocated as directed by Council)	\$2.3 M
Transfer to Infrastructure (Capital & Cubberley)	\$25.5 M

FY 2024 BUDGET SUMMARY (NON-DEPARTMENTAL)

Major Proposed Changes in General Fund

- Chamber of Commerce funding to facilitate economic development
- Childcare pilot program to subsidize child and afterschool care for qualified City employees
- Use \$3.9 million from the Budget Uncertainty Reserve for citywide reinvestments
 - \$1.6 million to bridge FY 2024
 - \$2.25 million for a Council Priorities Reserve

